





MODULAR INSULATED BUILDINGS

www.duramaxbp.com





13' x 10' Flat Roof Insulated Cabin

The DuraMax Insulated Building is an energy efficient modular insulated building. The walls are manufactured with durable, coil coated galvanized steel that contains a fire-retardant CFC Free B2 Poly-Urethane insulation. This construction provides a strong, long lasting wall that reduces heat gain in summer or heat loss in winter.

These buildings are ideal for all weather conditions and can be used for various purposes, such as additional living space, an office, a hobby room, a secure storage space, or an equipment enclosure.

- Strong & Secure Cabin
- Metal Cladded Insulated Walls
- Will Not Rust, Rot, or Mildew
- Smooth Exterior and Interior Wall Finish
- Tall Walk-in Building (82 5/8" Tall)
- Wide 36 ¼" Door with Keyed Lock
- Corrugated Insulated Roof
- Can be Mounted Directly on a Concrete Floor
- Shelving can be Mounted Easily on All Wall Panels
- Easily Expandable on Either Left or Right Side
- Angular Roof Design with Rear Water Drainage System
- Industry's Longest 7 Year Limited Warranty



FLAT ROOF INSULATED CABIN











Roof Top View Back View

With One Right Extension Kit Added

| Flat Ro | Flat Roof Insulated Cabin Dimensions | | | | | | | | | |
|--------------|--------------------------------------|-------------|----------|-----------------------------|-------------------|--------------|-----------------|-----------------|--|--|
| Model No. | Approx. Size (Ft.) | Storage | Exterior | Exterior Dimension (inches) | | | Door Opening | Panel Color | | |
| 30432 | 13' x 10' | 129 Sq. Ft. | | Base | Roof Edge to Edge | Wall to Wall | | Off-White with | | |
| | | 887 Cu. Ft. | Width | 159 1/4" | 162 ¼" | 156 1/8" | 36 1/4" | Anthracite Trim | | |
| | | | Depth | 120 5/8" | 126 5/8" | 118 ¼" | | | | |
| | | | Height | | 92" | 82 1/8" | 82 ¾" | | | |

| Flat Ro | Flat Roof Insulated Building One Extension Dimensions (Mountable on either Left or Right Side) | | | | | | | | | |
|--------------|--|---------------|----------|-------------|-------------------|------------------------|-----------------|--|--|--|
| Model No. | Approx. Size (Ft.) | Storage | Exterior | Dimension (| (inches) | Interior Dimensions | Panel Color | | | |
| 34432 | 10' x 3.3' | 32.29 Sq. Ft. | | Base | Roof Edge to Edge | Wall to Wall | Off-White with | | | |
| | | 223.5 Cu. Ft. | Width | 39 1/2" | 39 1/2" | 39 1/2" | Anthracite Trim | | | |
| | | | Depth | 120 5/8" | 126 5/8" | 118 ¼" | | | | |
| | | | Height | | 92" | 82 5/8" | | | | |

| Packaging - Flat Roof Insulated Cabin | | | | | | | | | |
|---|--------|--|--------------|--------------------|-----------------|--|--|--|--|
| SKU# | Pack | Contents | Package | Size (Inches) | Weight (Pounds) | | | | |
| 30432 | 1 of 2 | Wall Panels, Door & 1 window | Wooden Frame | 89" x 45" x 25" | 743 lbs. | | | | |
| 30432 | 2 of 2 | Roof Panels, Metal Profiles, Foundation & Accessories | Wooden Frame | 124" x 46" x 11.5" | 628 lbs. | | | | |
| Packaging - Flat Roof Insulated Cabin One Extension Kit | | | | | | | | | |
| 34432 | 1 | Wall & Roof Panels, Metal Profiles | Wooden Frame | 124" x 45" x 9" | 407 lbs. | | | | |

The building is packaged in a heavy duty cardboard box, on a wooden frame. The packaging includes all components, hardware and an illustrated step-by-step instruction booklet. Shipped common carrier and requires lift gate for residential delivery.

| Product Assembly | | | | | | | | |
|--------------------|---------------|---|--|--|--|--|--|--|
| Approx. No. of Hrs | Person Needed | Product | | | | | | |
| 6 | 2 | Flat Roof Insulated Bldg | | | | | | |
| 9 | 2 | Flat Roof Insulated Bldg with one Extension Kit | | | | | | |

Please refer to the Owner's Manual for more detail; available also at www.duramaxbp.com Need Help? Call 800-483-4674 or Email: support@uspolymersinc.com

CHECKLIST Prior to Building Purchase

- Check with your local city hall for building ordinances & CCR's.
- Be sure that intended placement of building is within your property lines.
- Do not construct building over utility lines (gas, electrical, water, telephone, cable, etc).
- Measure the size of the intended building site for ample space and make sure you have a level wooden or concrete foundation.

FEATURES



Door Handle & Deadbolt Lock Included



Building Reinforced with Metal Columns and Beams.

• Panel Walls are Fire-retardant CFC Free Poly-Urethane Insulation.



Galvanized Metal Foundation Kit



One Window Kit Included



Rear Roof Rain Gutter System



www.DuramaxBP.com



10' x 13' Gable Roof Insulated Building

Duramax Insulated Modular Housing introduces our next unique energy efficient building - Gable Roof Building.

Our Duramax Building provides multipurpose solutions for homeowners and businesses. You can use this as a cabin, office, workshop, hobby room, or secure outside storage space or equipment enclosure.

Installation is simple and fast. All of the components used to construct the prefabricated building have been prepped at our factory. Faster installation means less disruption, less mess.

- Includes a metal foundation that allows building construction on just about any flat, level surface.
 Concrete is NOT required.
- Pre-painted galvanized inner and outer walls provide a stable, impenetrable wall.
- Thick fire-retardant CFC-Free B2 polyurethane insulation offers excellent thermal and acoustic performance.
- Easy-to-assemble bolted tongue and groove wall panel assembly. Provides fast assembly and disassembly. Parts are pre-cut, drilled and numbered for fast simple installation.
- Snow load of 30 lbs/sqft one of the strongest do-it-yourself buildings.
- Secured door with a deadbolt lock can be configured on any side of the building.
- Step-by-step instructions included.
- Extension kit available in 3 ft. increments and mountable in either side.
- 7 Year Limited Warranty.



GABLE ROOF INSULATED BUILDING









Back View

Anthracite /

Off-White Trim



Gable Roof Insulated Building Dimensions

Storage

Volume

128 1/8" Sq. Ft.

874 3/4" Cu. Ft.

Area/

Exterior

Size

Width

Depth

Height

Dimensions

Base

159 1/4"

120 5/8"

Approx.

Size (Ft.)

10' x 13'

Model

30532

31532

30551

31551

No.

Side View

Interior Door No. of Panel Color Dimensions Opening Windows Roof Edge to Edge Wall to Wall Off-White / 162 1/8" 156 1/8" 36 1/4" 1 Anthracite Trim 2 127 1/8" 118 1/4"

77 1/8"

2

81 1/2"

| Gable F | Gable Roof Insulated Building One Extension Dimensions | | | | | | | | | |
|--------------|--|------------------------|---------------------|----------|-------------------|------------------------|----------------------|--|--|--|
| Model No. | Approx. Size (Ft.) | Storage Area/Volume | Exterior Dimensi | | | Interior Dimensions | Panel Color | | | |
| 34532 | 10' x 3.3' | 32.29 Sq. Ft. | | Base | Roof Edge to Edge | Wall to Wall | Off-White/Anthracite | | | |
| | | 231.3 Cu. Ft. | Width | 39 1/2" | 39 1/2" | 39 1/2" | Trim | | | |
| 34551 | | | Depth | 120 5/8" | 126 5/8" | 118 ¼" | Anthracite/Off-White | | | |
| | | | Height | | 92" | 82 5/8" | Trim | | | |

104 1/8"

| Packag | Packaging - Gable Roof Insulated Building | | | | | | | | |
|----------------|---|--|--------------|------------------|-----------------|--|--|--|--|
| SKU# | Pack | Contents | Package | Size (Inches) | Weight (Pounds) | | | | |
| 30532 30551 | 1 of 2 | Wall Panels, Door, Metal Profiles, Foundation Kit & Accessories | Wooden Frame | 102" x 45" x 25" | 932.5 lbs. | | | | |
| 31532 31551 | 2 of 2 | Roof Panels & Windows | Wooden Frame | 67" x 45" x 17" | 425.5 lbs. | | | | |
| Packag | Packaging - Gable Roof Insulated Building One Extension Kit | | | | | | | | |
| 34532 34551 | 1 | Extension Kit Pack 34532(Off White) 34551 (Anthracite) | Wooden Frame | 85" x 45" x 10" | 242 lbs. | | | | |

The building is packaged in a heavy duty cardboard box on a wooden frame. The packaging includes all components, hardware and an illustrated step-by-step instruction booklet. It is shipped common carrier and requires lift gate for residential delivery.

| Product Assembly | | | | | | | | |
|--------------------|---------------|--|--|--|--|--|--|--|
| Approx. No. of Hrs | Person Needed | Product | | | | | | |
| 6 | 2 | Gable Roof Insulated Bldg | | | | | | |
| 9 | 2 | Gable Roof Insulated Bldg with one Extension Kit | | | | | | |

Please refer to the Owner's Manual for more detail; available also at www.duramaxbp.com Need Help? Call 800-483-4674 or Email: support@uspolymersinc.com




CHECKLIST Prior to Building Purchase

- Check with your local city hall for building ordinances & CCR's.
- Be sure that intended placement of building is within your property lines.
- Do not construct building over utility lines (gas, electrical, water, telephone, cable, etc).
- Measure the size of the intended building site for ample space and make sure you have a level wooden or concrete foundation.

FEATURES



Strong Metal Roof Truss & Columns



Galvanized Metal Foundation Kit Included



CFC Free Poly-Urethane Insulation (Fire Retardant) Panel Walls



Door Knob and Deadbolt Lock Included



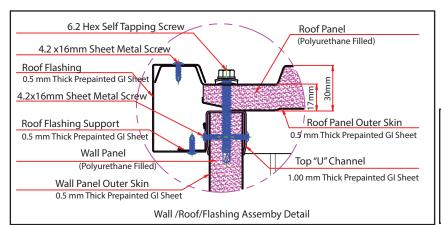
One Window Kit Included

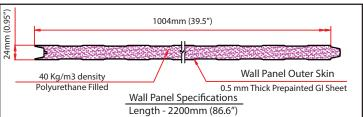


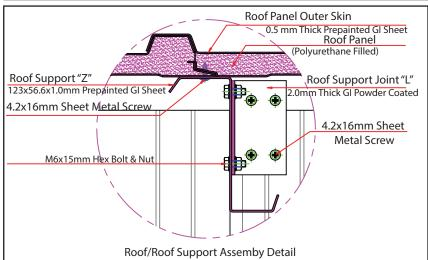
Roof Rain Gutter System Included

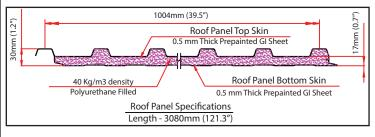


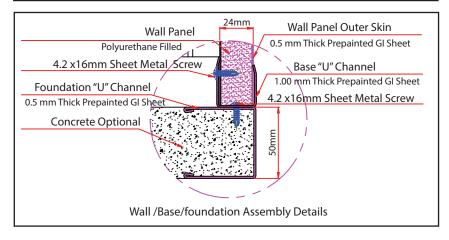
www.DuramaxBP.com





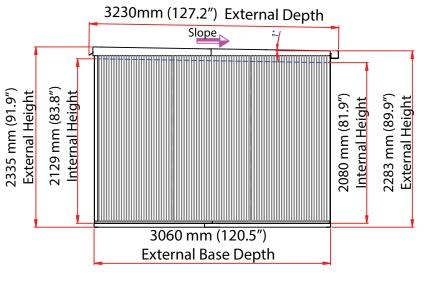


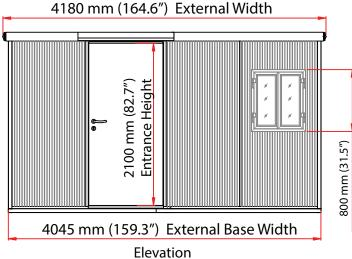


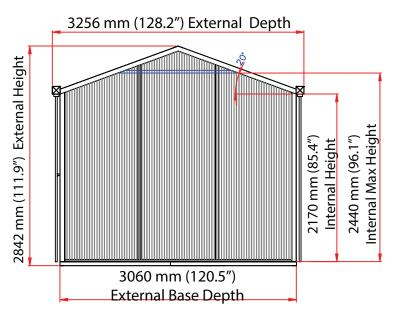


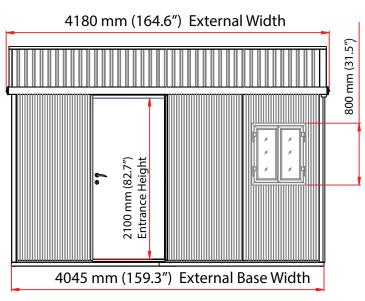
| Wall Panel Thickness | 24mm (.95) PU density 40kg/m2 |
|----------------------|---------------------------------|
| Roof Panel Thickness | 30mm (1.25") PU density 40kg/m2 |
| Wall Panel Height | 2,200mm (86.6") |
| Wall Panel Width | 1004mm (39.5") |
| Snow Load Rating | 30 lbs/sq.ft |

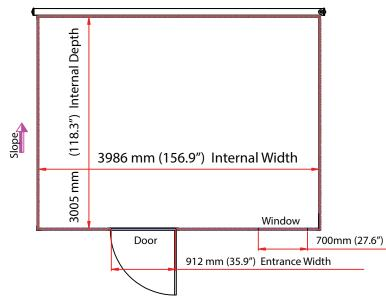
| Units of R Value | m2 K/W | h ft2/BTU | Building Sample Test | Sample 1 | Sample 2 | Remarks |
|------------------|--------|-----------|------------------------------|--------------|--------------|----------------------------|
| Roof | 1.25 | 7.098 | Thermal Conductivity C-Value | 0.02397 w/mk | 0.02438 w/mk | 35 C Mean Temperature |
| (R Value) 30 mm | | | Compressive Strength | 147.25 kpa | 148.91 kpa | @ 10% Relative Deformation |
| Wall | 1 | 5.679 | Density (1) | 40.21 kg/m3 | 40.26 kg/m3 | By Water Method |
| (R Value) 24 mm | | | Density (2) | 39.08 kg/m3 | 38.91 kg/m3 | By Water Method |













All Weather Durable Outdoor Building Products





US Polymers is a major manufacturer of an extensive line of outdoor building products.

We manufacture a wide range of building products which include Shutters, Vinyl Fencing, Vinyl & Metal sheds, Garages, Barns, Insulated Buildings, Tiny homes and much more, all at the best value in the industry









All-Weather Durable • Low Maintenance • Easy Assembly • Industries Best Warranty



DuraMAX Building Products • 1057 S Vail Ave. Montebello, CA 90640 • 800-483-1361